

WRU Hub Programme Term Report Cardiff Rugby August 2022 – March 2023

CARDIFF RUGBY

1 Eastern High Cardiff Met University Cardiff Rugby Diverse Communities Officer Cardinal Newman Catholic School Ysgol Gyfun Gymraeg Glantaf Cardiff High School Ysgol Gyfun Cwm Rhondda Ysgol Garth Olwg Radyr Comprehensive School The Bishop of Llandaff Church-in-Wales High School Afon Taf High School Ysgol Calon Cymru Ysgol Gymraeg Bro Morgannwg Llanishen High School (14) Ysgol Gyfun Gymraeg Plasmawr (15)Mountain Ash Comprehensive School (16) Cardiff Rugby Inclusion Officer Cardiff Rugby Rhondda (18) 1 Cardiff Rugby Cynon Valley Cardiff Rugby South Powys Cardiff Rugby Vale of Glamorgan Cardiff West Community High School Coleg y Cymoedd Cantonian High School (24) (25)Valleys Kids Corpus Christi Catholic High School 27) Pen Y Dre (28) Cardiff Rugby Ponty Girls Officer



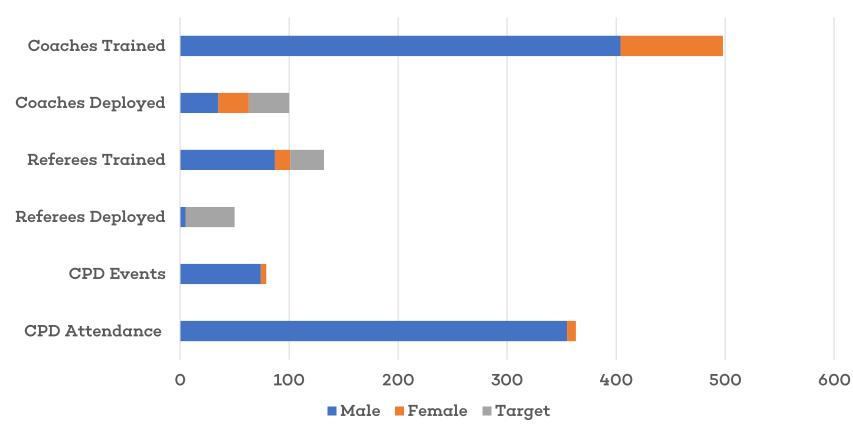




Key Performance Indicators

People – Developing the workforce

Chart showing coach and referee training and deployment alongside number of coach development sessions and attendees in the community



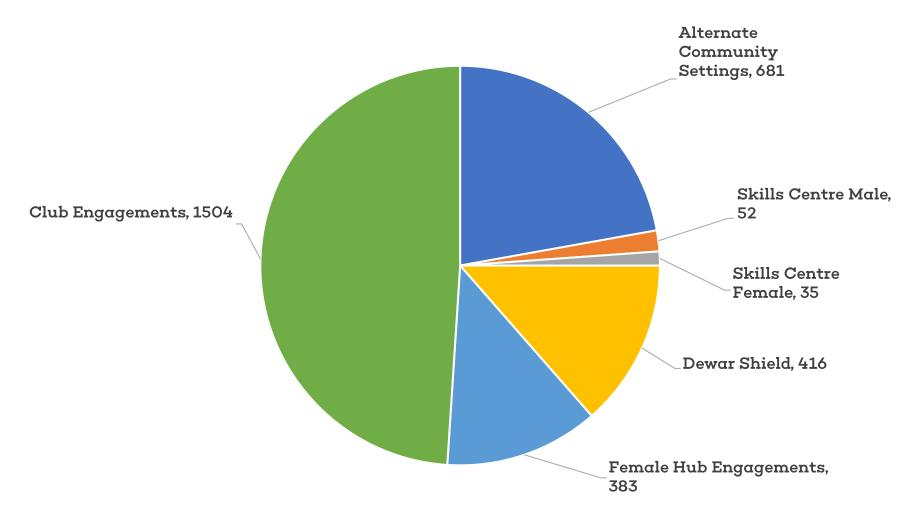


1734 Coaching opportunities / 148 Refereeing opportunities1172 players at club CPDs 70 players at female hub CPDsAverage coach attendance is at 5 for club CPDs and 1 for female hub CPDs



Places – Community Engagement

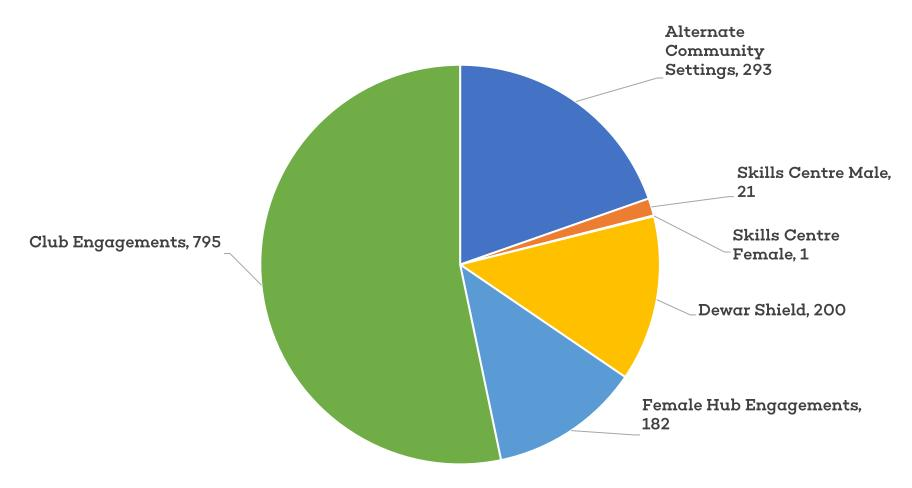
Chart showing number of sessions delivered by Hub Officers in the community and player pathway YTD



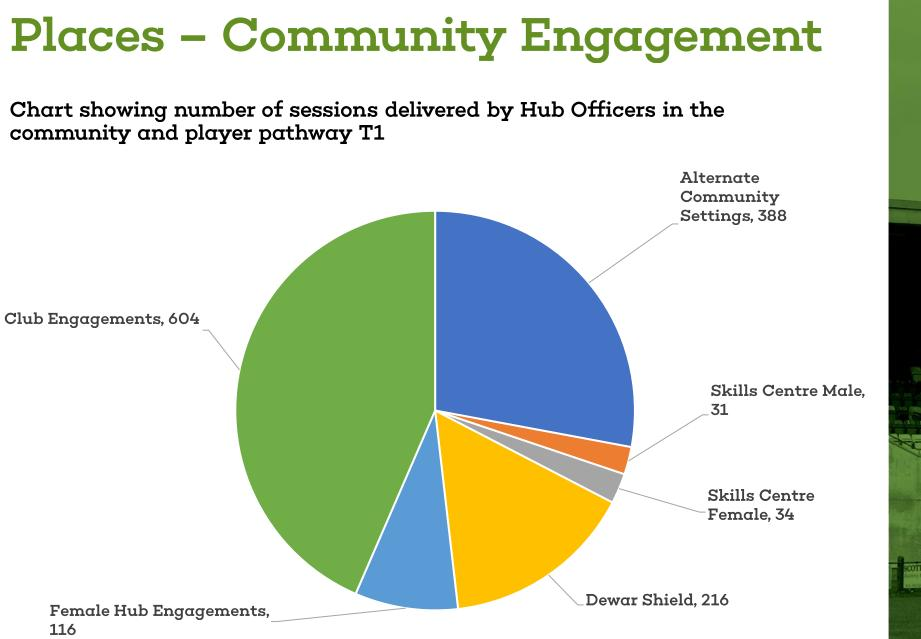


Places – Community Engagement

Chart showing number of sessions delivered by Hub Officers in the community and player pathway T2



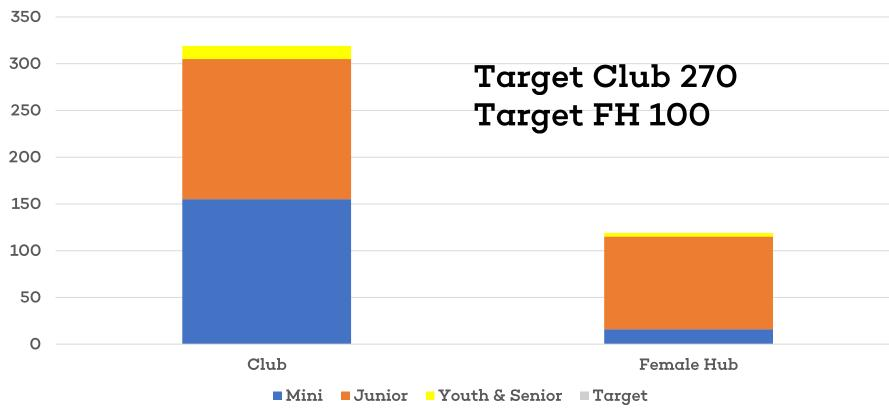






Playing – Targeted Recruitment

Chart showing number of players transferred from hub establishments into the community



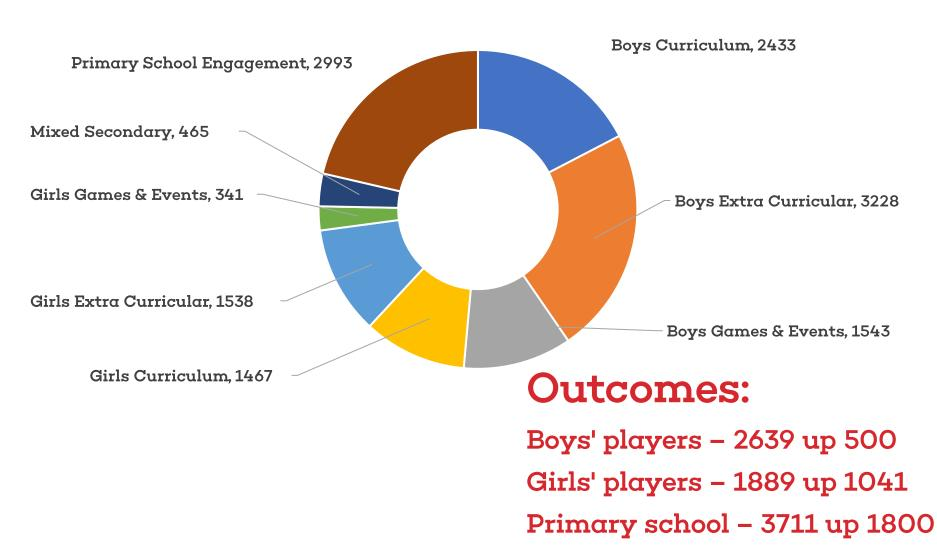
Outcomes:

Male NEW Club Registrations – 895 (U8s to U18s) Female NEW Club Registrations – 162 (U8s to U18s)



Playing – Establishment Engagement

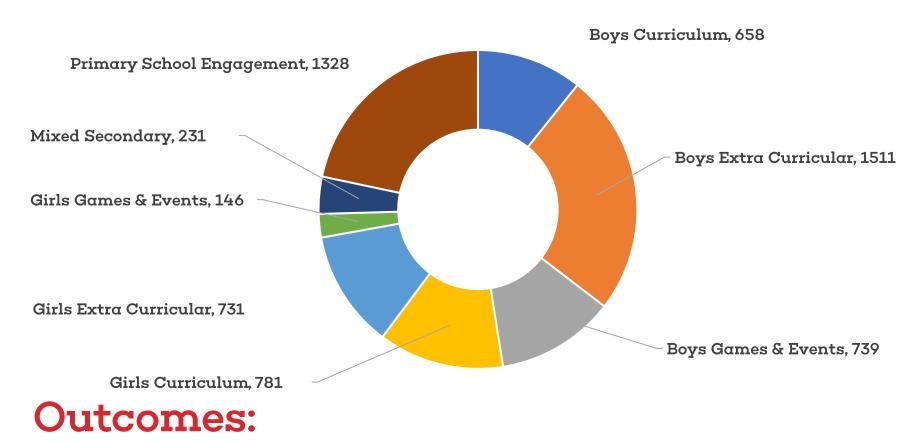
Chart showing number of opportunities provided by Hub Officers in the establishments and across primary schools YTD





Playing – Establishment Engagement

Chart showing number of opportunities provided by Hub Officers in the establishments and across primary schools T2

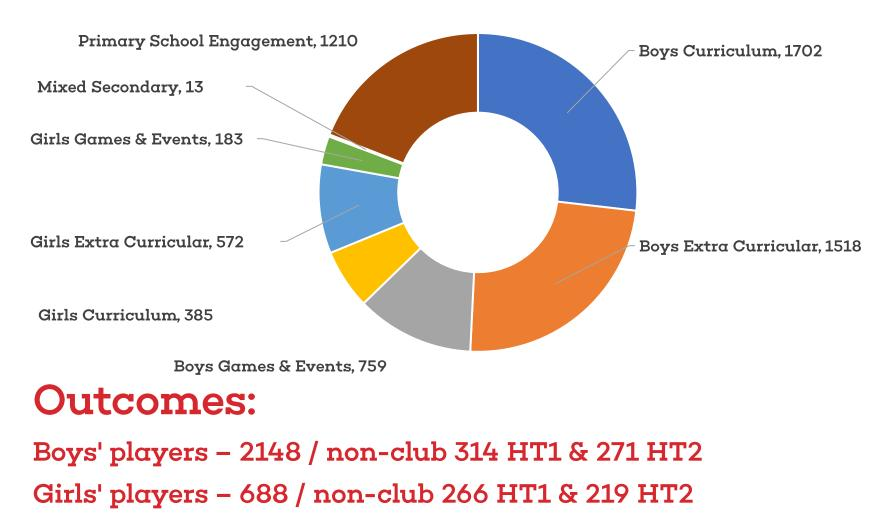


Boys' players – 491 new players / non-club 159 HT3 & 273 HT4 Girls' players – 1041 new players / non-club 106 HT3 & 242 HT4



Playing – Establishment Engagement

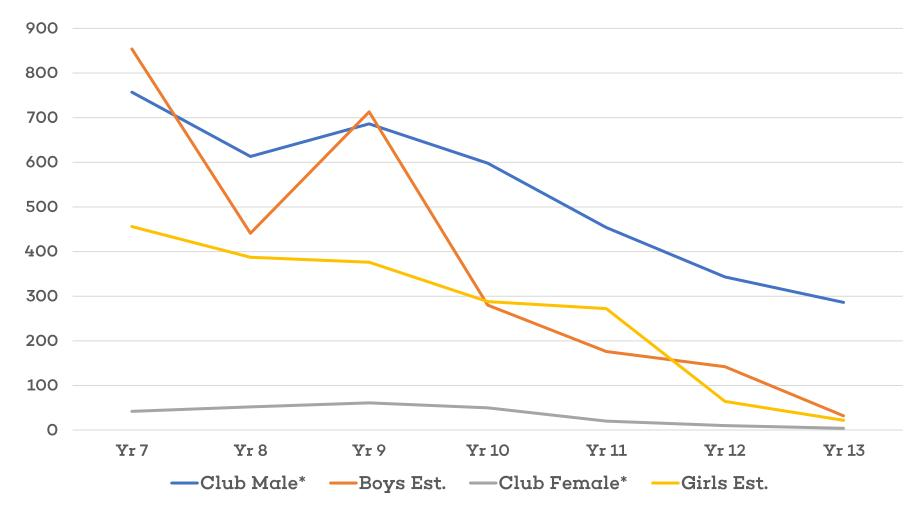
Chart showing number of opportunities provided by Hub Officers in the establishments and across primary schools T1





Playing – Increasing Retention

Chart showing number of players participating in extra curricular opportunities by year group in the establishments against those participating in WRU clubs and Female Hubs





Promote – Jersey For All

Chart showing delivery from Hub Officer in specific SEN/ALN Establishments

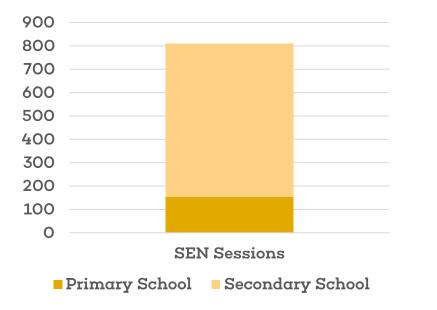
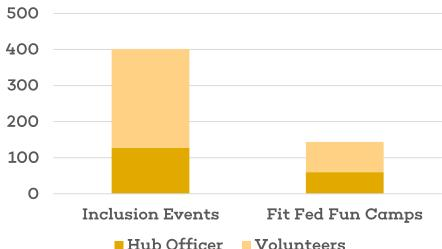


Chart showing involvement from Hub Officer and volunteers provided by the hub officer to FFF camps and Inclusion Events



Outcomes:

- SEN Engagements 1965 SS / 761 PS
- Wheelchair, Deaf and Inclusion events held





Open Uni Establishment identified for feasibility study in 2023 – Cardinal Newman

EDI Data coming through for People & Playing

Fit Fed Fun plan for Easter created

Esports Establishments identified for 2023



Places

Playing

Promote

irtner

63 (35 new T2) coaches & 7 referees active delivering or officiating on 1882 (969 T2) occasions

1887 (977 T2) engagements with WRU Clubs or Female Hubs supporting the transition of **438 (216 T2)** players into the community

1884 (885) games & events to support **4,528 (1,500 new in T2)** participants in extra curricular sport

810 (547 T2) sessions delivered by hub officers in specific ALN establishments or classes

Esports establishments trained



