

OSPREYS

- Bishopston Comprehensive School
- Maesteg School
- Ysgol Hendrefelin Special School
- Dylan Thomas Community School
- Morriston Comprehensive School
- Brynteg School
- The st Joseph's Catholic School & Sixth Form Centre
- 8 Bryntirion Comprehensive School
- NPTC Group (South Campus)
- Ysgol Maesydderwen
- Pencoed Comprehensive School
- Ysgol Bae Baglan
- Bridgend College
- Ysgol Pen-y-Bryn
- Pontarddulais Comprehensive School
- **₲** ccyd
- Ospreys in the Community
- University Wales Trinity St Davids

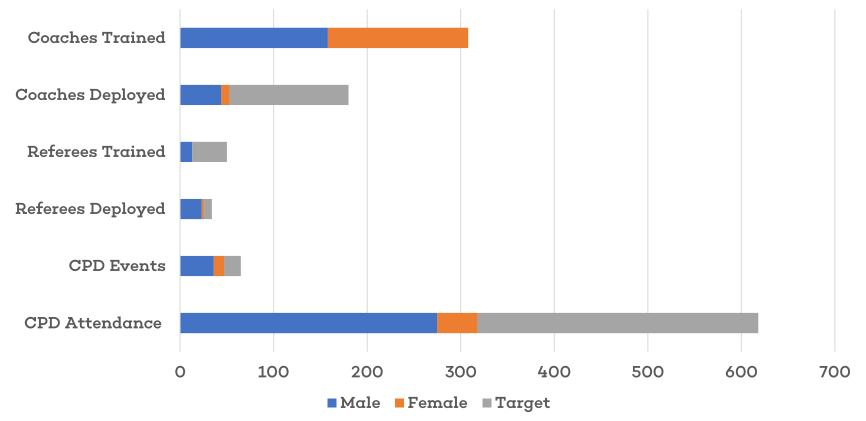






People - Developing the workforce

Chart showing coach and referee training and deployment alongside number of coach development sessions and attendees in the community



Outcomes:

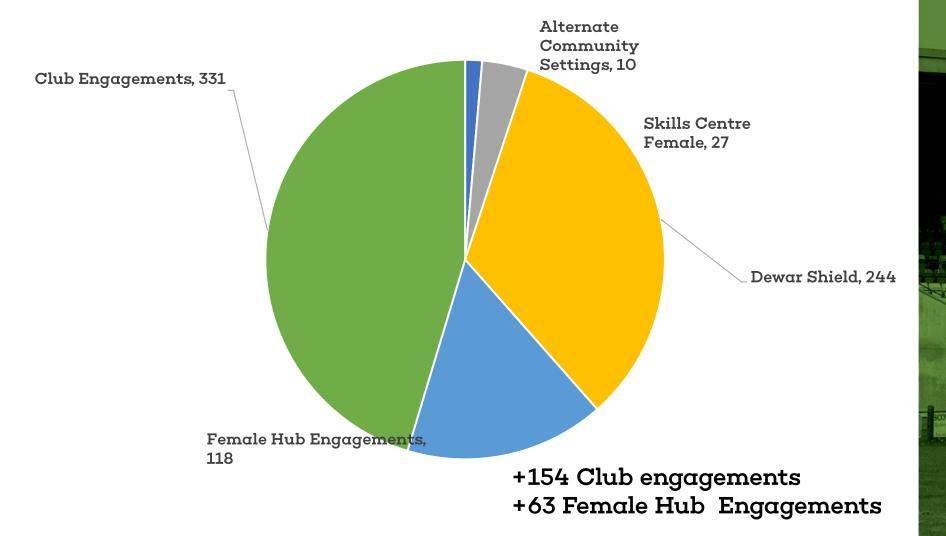
309 (164 T2) Coaching opportunities / 73 (40) Refereeing opportunities / 28 (9) Volunteering sessions 232 male / 58 female players at CPDs

Average coach attendance is at 7 for club CPDs and 4 for female hub CPDs



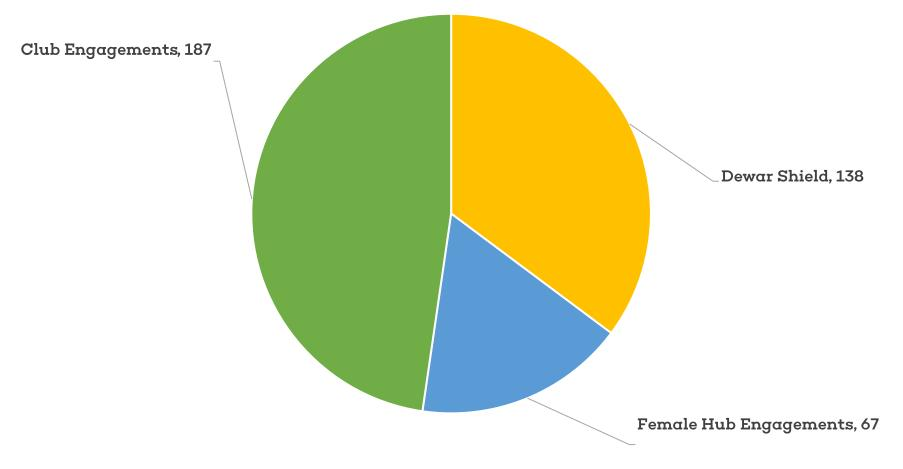
Places - Community Engagement

Chart showing number of sessions delivered by Hub Officers in the community and player pathway YTD



Places - Community Engagement

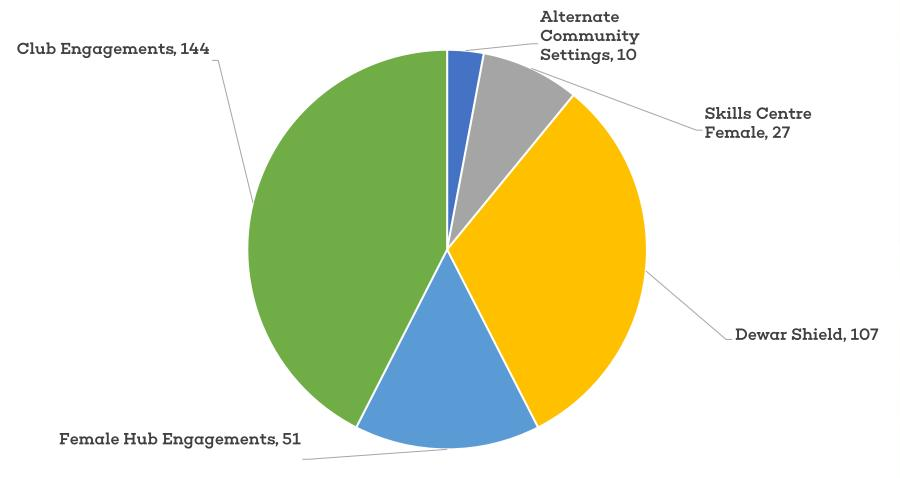
Chart showing number of sessions delivered by Hub Officers in the community and player pathway Term 2





Places - Community Engagement

Chart showing number of sessions delivered by Hub Officers in the community and player pathway Term 1

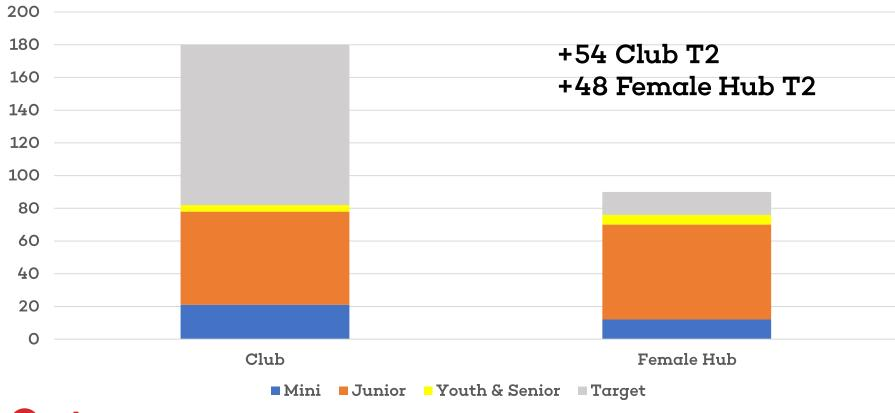




48 Club 48 Female

laying - Targeted Recruitment

Chart showing number of players transferred from hub establishments into the community



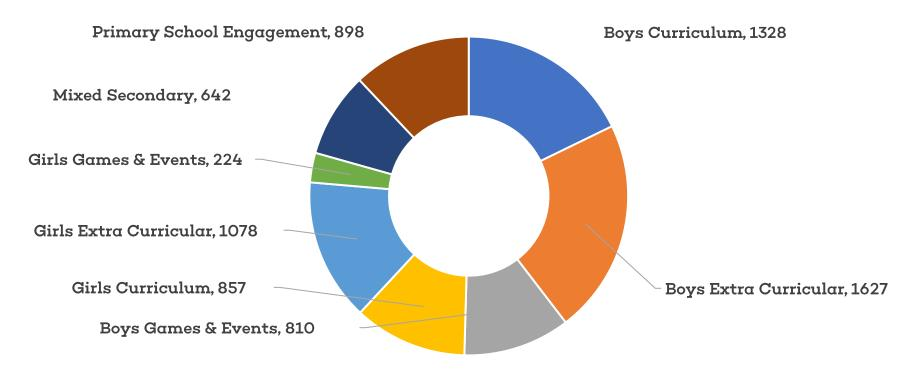
Outcomes:

Club Male NEW Registrations – 656 from 477 (U8s to U18s) Club Female NEW Registrations – 169 from 134 (U8s to U18s)



Playing – Establishment Engagement

Chart showing number of opportunities provided by Hub Officers in the establishments and across primary schools YTD



Outcomes:

Boys' players - 1,850 (+261)

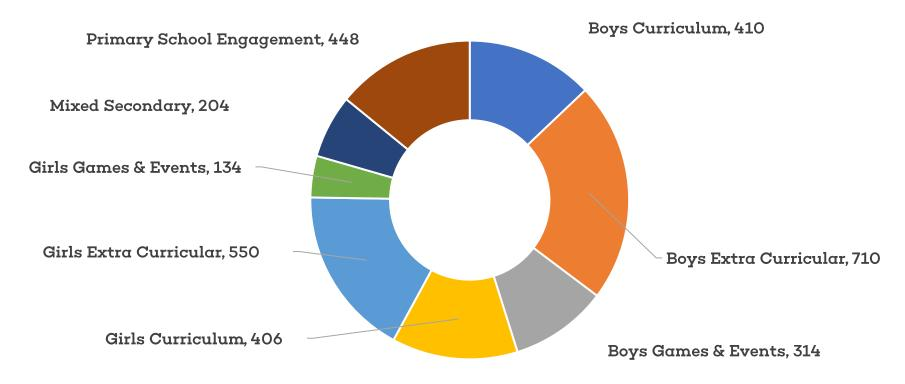
Girls' players - 825 (+267)

Primary school - 1911 (+528)



Playing – Establishment Engagement

Chart showing number of opportunities provided by Hub Officers in the establishments and across primary schools T2



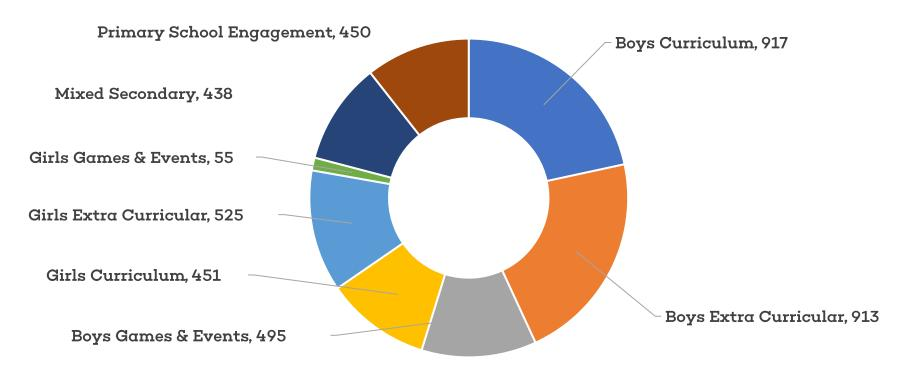
Outcomes:

Boys' non-club 131 HT3 & 151 HT4 Girls' non-club 248 HT3 & 194 HT4



Playing – Establishment Engagement

Chart showing number of opportunities provided by Hub Officers in the establishments and across primary schools T1



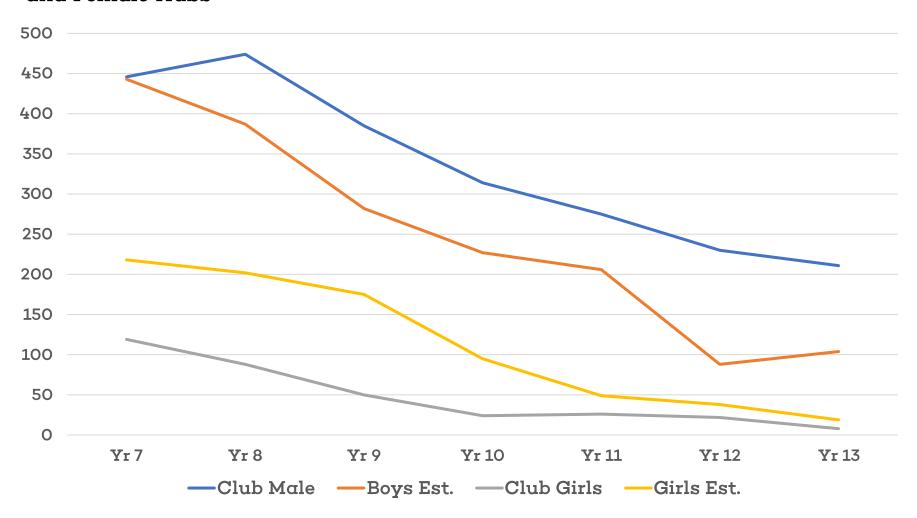
Outcomes:

Boys' players - 1,586 / non-club 200 HT1 & 32 HT2 Girls' players - 573 / non-club 199 HT1 & 8 HT2



Playing - Increasing Retention

Chart showing number of players participating in extra curricular opportunities by year group in the establishments against those participating in WRU clubs and Female Hubs





Promote - Jersey For All

Chart showing delivery from Hub Officer in specific SEN/ALN Establishments

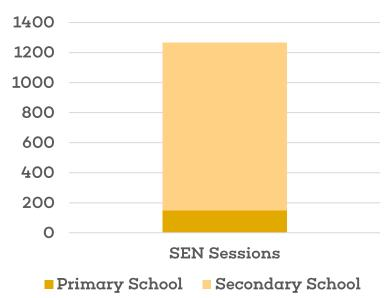


Chart showing involvement from Hub Officer and volunteers provided by the hub officer to FFF camps and Inclusion Events



Outcomes:

- SEN Engagements 6,291 SS/ 1221 PS
- Wheelchair, Deaf and Inclusion events held
- FFF Camps not recorded from summer 2022



Partners

Open Uni Establishments identified for feasibility study in 2023 – Brynteg & Hendrefelin

EDI Data coming through for People & Playing

Fit Fed Fun plan for Easter delivery

Esports Establishments identified for 2023



53 coaches & 25 referees active delivering or officiating on 382 (+204 T2) occasions

449 (+254) engagements with WRU Clubs or Female Hubs supporting the transition of **158 (+102)** players into the community

909 (+450) games & events to support 2,667 (+528) participants in extra curricular sport

1266 (+769) sessions delivered by hub officers in specific ALN establishments or classes





