

WRU Hub Programme Term Report Scarlets August 2022 – March 2023

SCARLETS

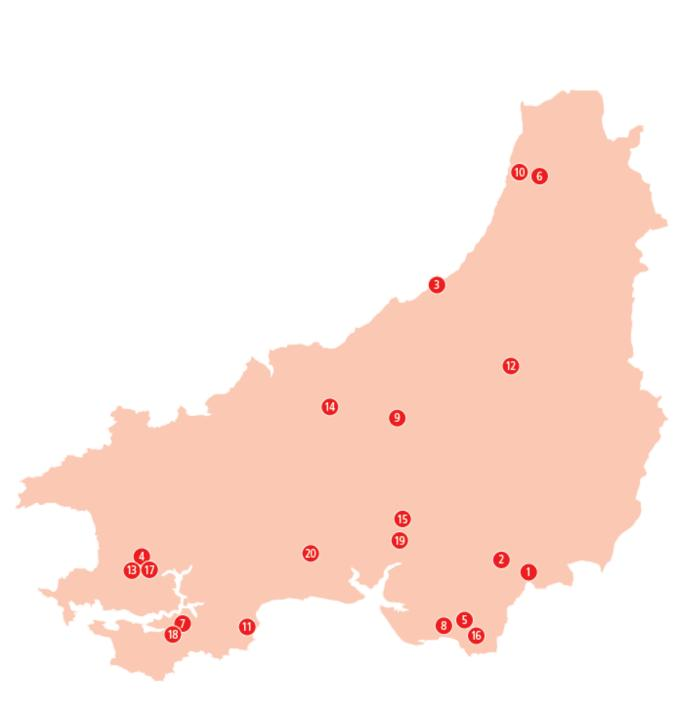
- Ysgol Dyffryn Aman
 Ysgol Maes y Gwendraeth
 Ysgol Gyfun Aberaeron
 Pembrokeshire College
 Ysgol Heol Goffa
 - 6 Aberystwyth University
 - 🤨 Ysgol Harri Tudur
 - 🙆 Colleg Sir Gar
 - 🤨 Ysgol Bro Telfi

Establishments

23

2022

- 🔟 Ysgol Gyfun Penweddig
- 🕕 Ysgol Greenhill School
- 🔞 Ysgol Bro Pedr
- 13 Haverfordwest High VC school
- 🚯 Ysgol Gytun Emlyn
- 🚯 Queen Elizabeth High School
- 🔞 Scarlets Llanelli East
- 🔟 Scarlets Llanelli West
- 🔞 Scarlets Pembrokeshire
- 19 Scarlets Carmarthen
- 🙆 Dyffryn Taf

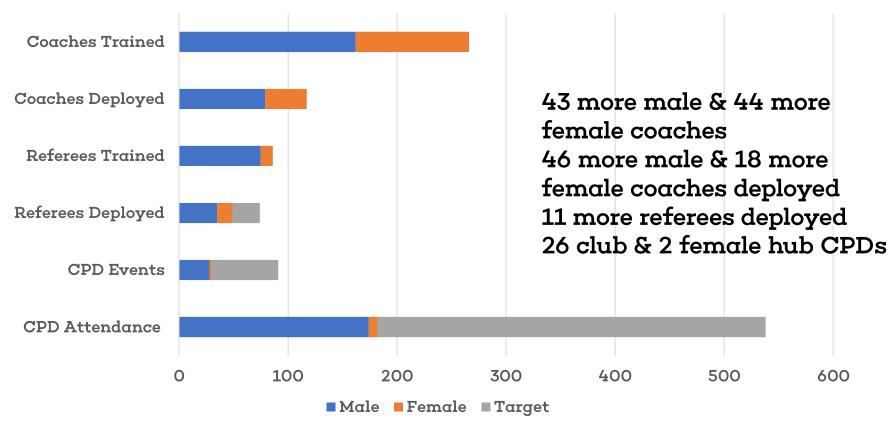






People – Developing the workforce

Chart showing coach and referee training and deployment alongside number of coach development sessions and attendees in the community



Outcomes:

816 (478 T2) Coaching opportunities / 311 (99 T2) Refereeing opportunities / 78 Volunteer opportunities

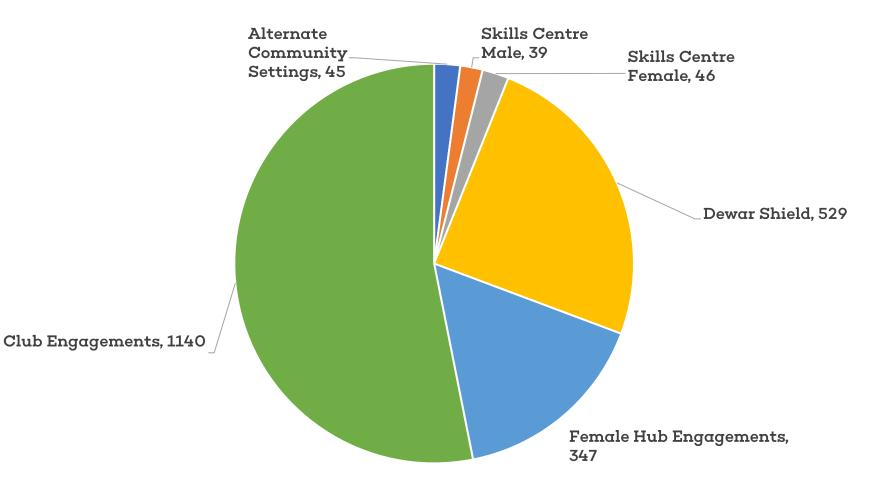
399 male & 25 female players at CPDs

Average coach attendance is at 6 for Club & 4 for Female Hub CPDs



Places – Community Engagement

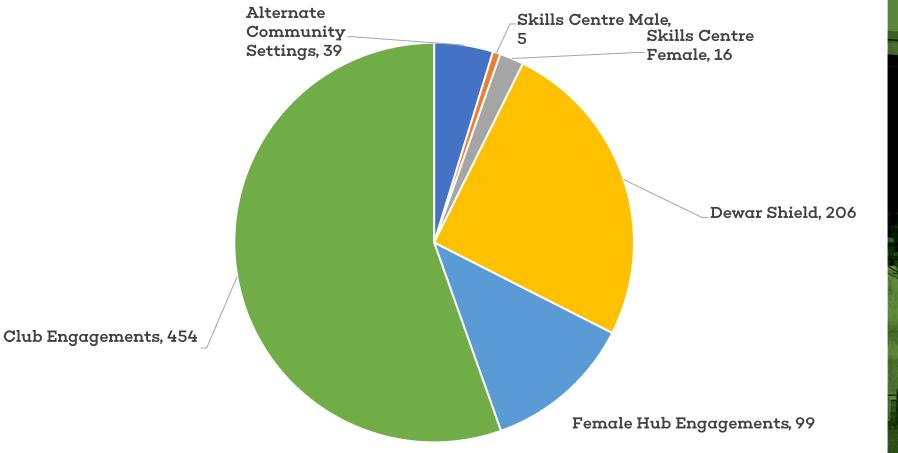
Chart showing number of sessions delivered by Hub Officers in the community and player pathway YTD





Places – Community Engagement

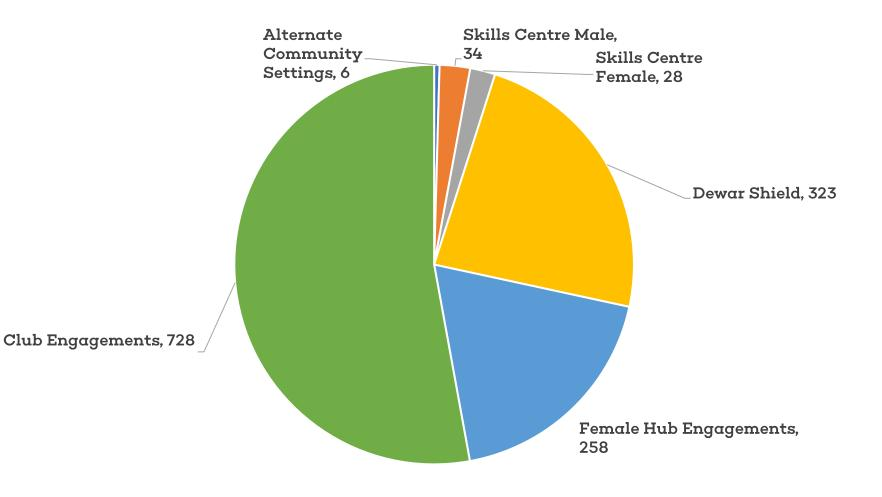
Chart showing number of sessions delivered by Hub Officers in the community and player pathway T2





Places – Community Engagement

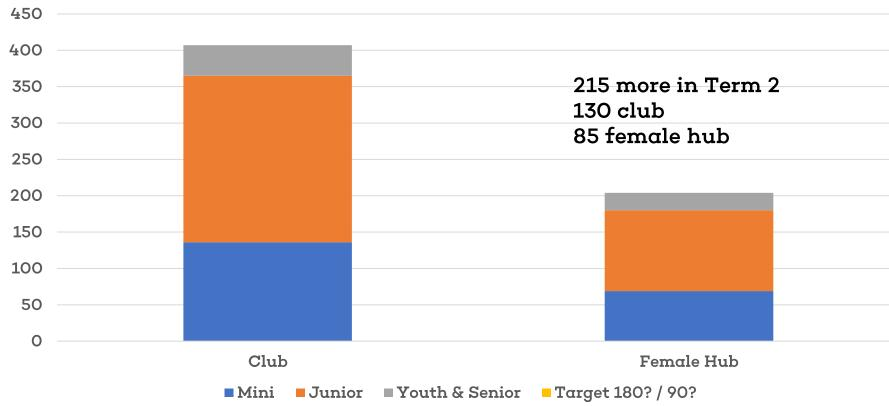
Chart showing number of sessions delivered by Hub Officers in the community and player pathway T1





Playing – Targeted Recruitment

Chart showing number of players transferred from hub establishments into the community



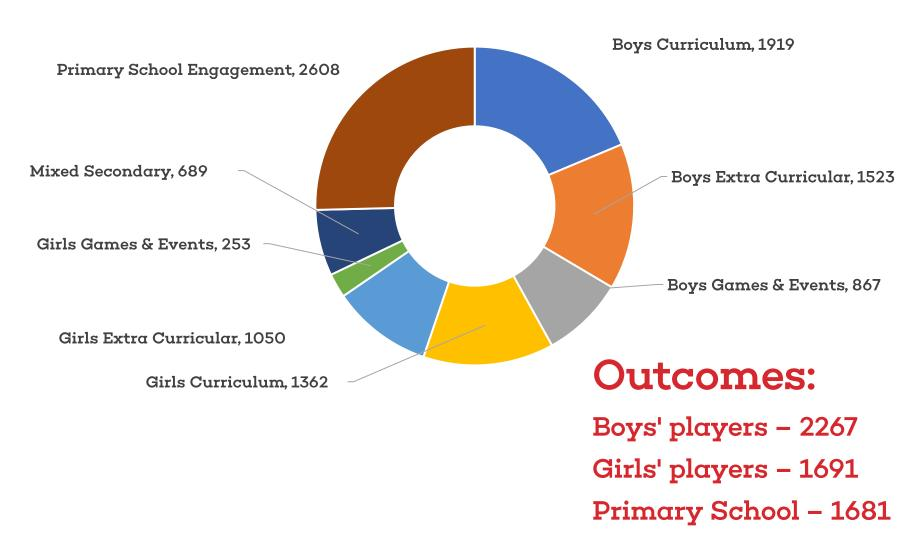
Outcomes:

Club Male NEW Registrations – 799 (U8s to U18s) Club Female NEW Registrations – 259 (U8s to U18s)



Playing – Establishment Engagement

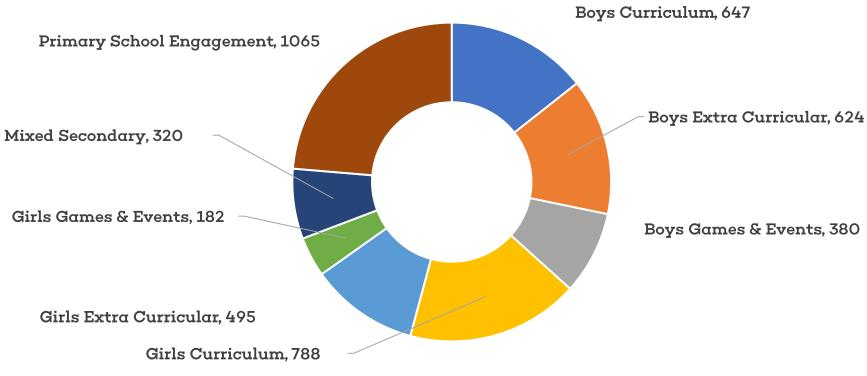
Chart showing number of opportunities provided by Hub Officers in the establishments and across primary schools YTD





Playing – Establishment Engagement

Chart showing number of opportunities provided by Hub Officers in the establishments and across primary schools T2



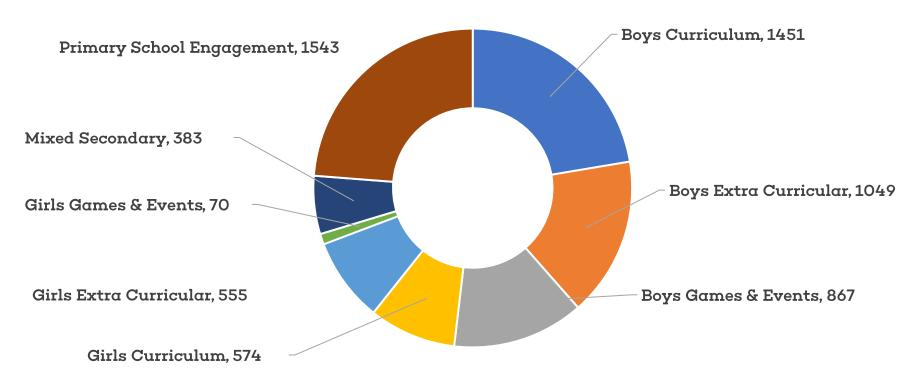
Outcomes:

Boys' players – 99 new / non-club 137 HT3 & 51 HT4 Girls' players – 1061 new / non-club 495 HT3 & 115 HT4



Playing – Establishment Engagement

Chart showing number of opportunities provided by Hub Officers in the establishments and across primary schools T1



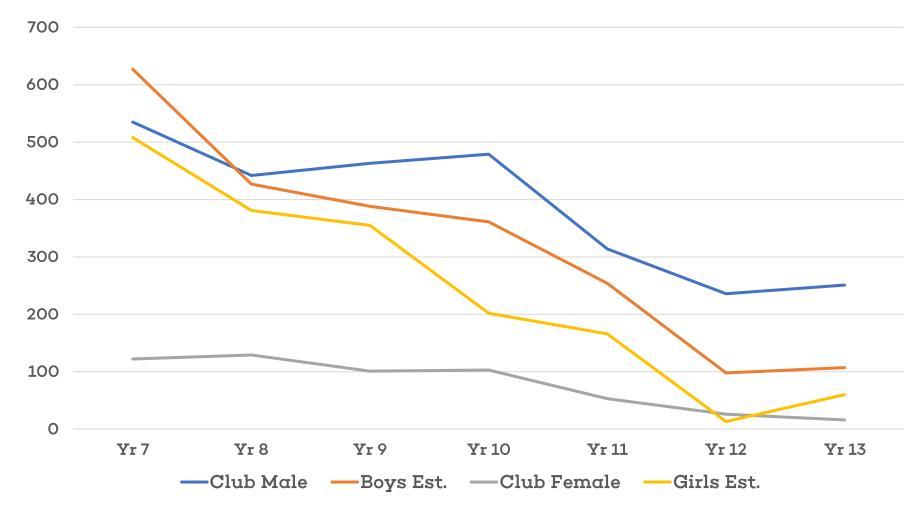
Outcomes:

Boys' players – 2209 / non-club 409 HT1 & 230 HT2 Girls' players – 630 / non-club 369 HT1 & 141 HT2



Playing – Increasing Retention

Chart showing number of players participating in extra curricular opportunities by year group in the establishments against those participating in WRU clubs and Female Hubs





Promote – Jersey For All

Chart showing delivery from Hub Officer in specific SEN/ALN Establishments

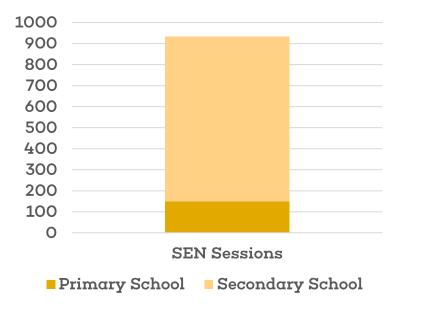
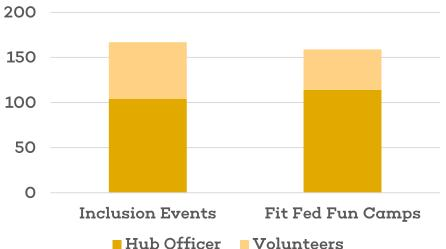


Chart showing involvement from Hub Officer and volunteers provided by the hub officer to FFF camps and Inclusion Events



Outcomes:

- SEN Engagements 3238 in SS / 750 in PS
- Wheelchair, Deaf and Inclusion events held





Open Uni Establishments identified for feasibility study in 2023

EDI Data coming through for People & Playing

Fit Fed Fun Easter planned

Esports Establishments identified for 2023



Places

Playing

Promote

ОН

117 (+64 T2) coaches & 49 (+11) referees active delivering or officiating on 1127 (667 T2) occasions

1487 (499 T2) engagements with WRU Clubs or Female Hubs supporting the transition of **611 (215 T2)** players into the community

1449 (512 T2) games & events to support **3,958 (1160 new T2)** participants in extra curricular sport

934 (589 T2) sessions delivered by hub officers in specific ALN establishments or classes

Esports establishments trained



